Pre-Retirement Accumulation

		Account 0	Account Value 0		
		(1)	(2)	(3)	(4)
			Beginning		Year End
Pre-		Payment	of Year	Annualized	Value of
Retirement		to the	Value of	Earnings	Account
Year	Age	Account	Account	Accrued	(2) + (3)
	—		l]	l]	
1	45	20,000	20,000	1,200	21,200
2	46	20,000	41,200	2,472	43,672
3	47	20,000	63,672	3,820	67,492
4	48	20,000	87,492	5,250	92,742
5	49	20,000	112,742	6,765	119,506
6	50	20,000	139,506	8,370	147,877
7	51	20,000	167,877	10,073	177,949
8	52	20,000	197,949	11,877	209,826
9	53	20,000	229,826	13,790	243,616
10	54	20,000	263,616	15,817	279,433
11	55	20,000	299,433	17,966	317,399
12	56	20,000	337,399	20,244	357,643
13	57	20,000	377,643	22,659	400,301
14	58	20,000	420,301	25,218	445,519
15	59	20,000	465,519	27,931	493,451
16	60	20,000	513,451	30,807	544,258
17	61	20,000	564,258	33,855	598,113
18	62	20,000	618,113	37,087	655,200
19	63	20,000	675,200	40,512	715,712
20	64	20,000	735,712	44,143	779,855

Prior Accrued

Account

400,000

For: George Baker

Note: Calculations assume that all earnings are after tax.

Retirement Distribution

AccountDistributionYieldMethod6.00%Earnings & Principal									
		(1) Beginning	(2)	(3) Account Balance	(4)	(5) Year End			
		of Year	Withdrawal	After	Annualized	Value of			
Retire	ement	Value of	from	Withdrawal	Earnings	Account			
Year	Age	Account	Account	(1) - (2)	Accrued	(3) + (4)			
1	65	779,855	64,142	715,713	42,943	758,656			
2	66	758,656	64,142	694,514	41,671	736,185			
3	67	736,185	64,142	672,043	40,323	712,366			
4	68	712,366	64,142	648,224	38,893	687,117			
5	69	687,117	64,142	622,975	37,379	660,354			
6	70	660,354	64,142	596,212	35,773	631,985			
7	71	631,985	64,142	567,843	34,071	601,914			
8	72	601,914	64,142	537,772	32,266	570,038			
9	73	570,038	64,142	505,896	30,354	536,250			
10	74	536,250	64,142	472,108	28,326	500,434			
11	75	500,434	64,142	436,292	26,178	462,470			
12	76	462,470	64,142	398,328	23,900	422,228			
13	77	422,228	64,142	358,086	21,485	379,571			
14	78	379,571	64,142	315,429	18,926	334,355			
15	79	334,355	64,142	270,213	16,213	286,426			
16	80	286,426	64,142	222,284	13,337	235,621			
17	81	235,621	64,142	171,479	10,289	181,768			
18	82	181,768	64,142	117,626	7,058	124,684			
19	83	124,684	64,142	60,542	3,633	64,175			
20	84	64,175	64,175	0	0	0			

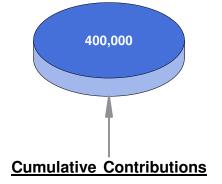
1,282,873

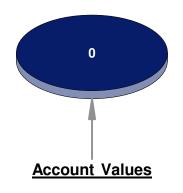
503,018

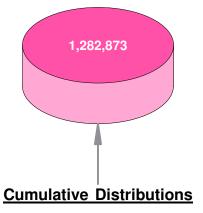
Note: Calculations assume that all earnings are after tax.

Presented By: [Licensed user's name appears here]

A Look at Year 40

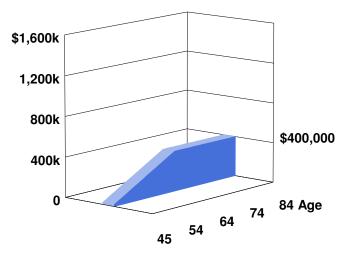




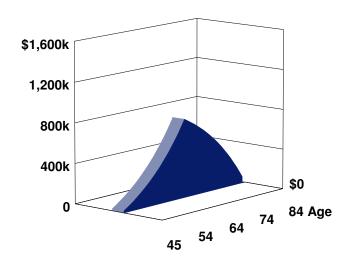


Year Analysis

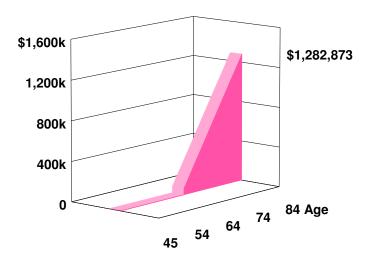
Cumulative Contributions



Account Values



Cumulative Distributions



Presented By: [Licensed user's name appears here]

Accumulation and Distribution Summary

